TOSHIBA BI-DIRECTIONAL TRIODE THYRISTOR SILICON PLANAR TYPE

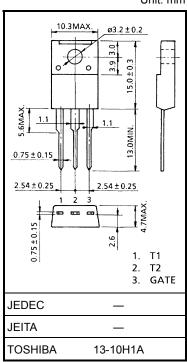
SM12GZ47, SM12JZ47, SM12GZ47A, SM12JZ47A

AC POWER CONTROL APPLICATIONS

- Repetitive Peak off-State Voltage : VDRM = 400V, 600V
- R.M.S On–State Current
- : IT (RMS) = 12A
- High Commutating (dv / dt)
- Isolation Voltage
- $: V_{Isol} = 1500V AC$

MAXIMUM RATINGS

CHARACTERI	STIC	SYMBOL	RATING	UNIT	
Repetitive Peak Off-State Voltage and	SM12GZ47 SM12GZ47A	Vee	400	V	
Repetitive Peak Reverse Voltage	SM12JZ47 SM12JZ47A	V _{DRM}	600		
R. M. S. On-state Curre (Full Sine Waveform TC	-	I _{T (RMS)}	12	А	
Peak One Cylce Surge	On-State	l=o. (120 (50Hz)	А	
Current (Non-Repetitive	e)	ITSM	132 (60Hz)	A	
I ² t Limit Value		l ² t	72	A ² s	
Critical Rate of Rise of C Current	On-State (Note 1)	di / dt 50		Α / μs	
Peak Gate Power Dissip	oation	P _{GM}	5	W	
Average Gate Power Di	ssipation	P _{G (AV)}	0.5	W	
Peak Gate Voltage		V _{FGM}	FGM 10		
Peak Gate Current		I _{GM}	I _{GM} 2		
Junction Temperature		Tj	-40~125	°C	
Storage Temperature R	ange	T _{stg}	-40~125	°C	
Isolation Voltage (AC, t	= 1min.)	V _{Isol}	1500	V	



Weight: 1.7 g (typ.)

Note 1: di / dt test condition $V_{DRM} = 0.5 \times Rated$ $I_{TM} \le 17A$ $t_{gw} \ge 10\mu s$ $t_{gr} \le 250ns$ $i_{gp} = I_{GT} \times 2.0$

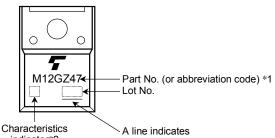
Unit: mm

TOSHIBA

ELECTRICAL CHARACTERISTICS (Ta = 25°C)

CHARACTERISTIC			SYMBOL	TEST CONDITION		MIN	TYP.	MAX	UNIT	
Repetitive Peak Off-State Current			IDRM	V _{DRM} = Rated			—	20	μA	
Gate Trigger Voltage		V _{GT}	V _D = 12V, R _L = 20Ω	T2 (+) , Gate (+)		_	1.5	V		
				T2 (+) , Gate (−)	-	-	1.5			
				T2 (−) , Gate (−)		_	1.5			
				T2 (-) , Gate (+)	-	-	_			
Gate Trigger Current		SM12GZ47 SM12JZ47			V _D = 12V,	T2 (+) , Gate (+)	-	_	30	
	SM12					T2 (+) , Gate (-)	_	_	30	
	SM12					T2 (-) , Gate (-)		_	30	
						T2 (-) , Gate (+)		_	—	
		SM12GZ47A SM12JZ47A	I	I _{GT}	R _L = 20Ω	T2 (+) , Gate (+)		_	20	- mA
	SM12		Ш			T2 (+) , Gate (-)		_	20	
	SM12					T2 (-) , Gate (-)		_	20	
						T2 (-) , Gate (+)		_	—	1
Peak On-State Voltage		V _{TM}	I _{TM} = 17A			_	1.5	V		
Gate Non-Trigger Voltage			V _{GD}	V _D = Rated, Tc = 125°C		0.2	_	—	V	
Holding Current			Ι _Η	V _D = 12V, I _{TM} = 1A		_	_	50	mA	
Thermal Resistance			R _{th (j−c)}	Junction to Case, AC			_	3.0	°C/W	
Critical Rate of Rise of Off-State Voltage	SM12GZ47 SM12JZ47		dv / dt	V _{DRM} = Rated, T _i = 125°C		_	300	_	V/µs	
	5	SM12GZ47A SM12JZ47A		uv / ui	Exponential Rise		_	200	_	v / µs
Critical Rate of Rise of Off-State Voltage at Commutation	9	SM12GZ47 SM12JZ47		(dv / dt) c	V _{DRM} = 400V, T _j = 125°C (di / dt) c = - 6.5A / ms		10	_	_	V/µs
		SM12GZ4 SM12JZ47		(uv / ul) C	(di / dt) c = - 6.	5A / ms	4	_	_	v / µs

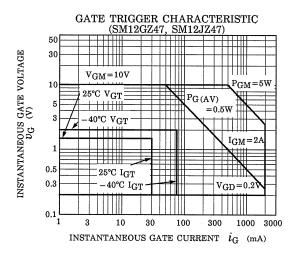
MARKING

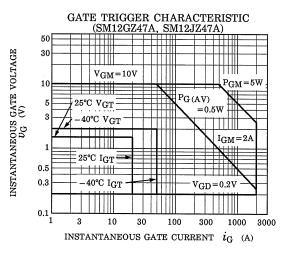


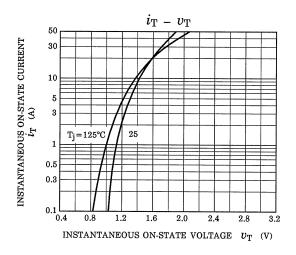
Part No. Part No. (or abbreviation code) M12GZ47 SM12GZ47, SM12GZ47A *1 M12JZ47 SM12JZ47, SM12JZ47A Nothing SM12GZ47, SM12JZ47 *2 А SM12GZ47A, SM12JZ47A

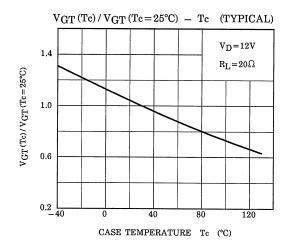
indicator*2

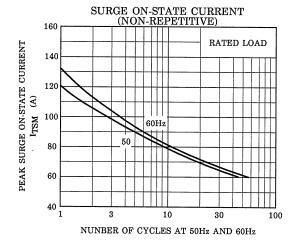
A line indicates lead (Pb)-free package or lead (Pb)-free finish.

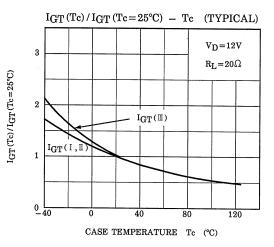


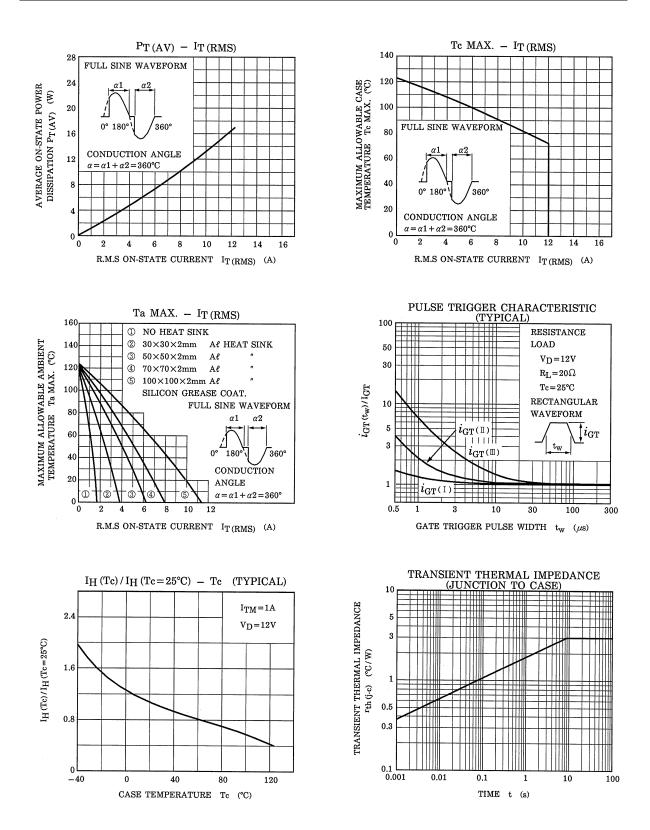












RESTRICTIONS ON PRODUCT USE

030619EAA

- The information contained herein is subject to change without notice.
- The information contained herein is presented only as a guide for the applications of our products. No responsibility is assumed by TOSHIBA for any infringements of patents or other rights of the third parties which may result from its use. No license is granted by implication or otherwise under any patent or patent rights of TOSHIBA or others.
- TOSHIBA is continually working to improve the quality and reliability of its products. Nevertheless, semiconductor devices in general can malfunction or fail due to their inherent electrical sensitivity and vulnerability to physical stress. It is the responsibility of the buyer, when utilizing TOSHIBA products, to comply with the standards of safety in making a safe design for the entire system, and to avoid situations in which a malfunction or failure of such TOSHIBA products could cause loss of human life, bodily injury or damage to property.

In developing your designs, please ensure that TOSHIBA products are used within specified operating ranges as set forth in the most recent TOSHIBA products specifications. Also, please keep in mind the precautions and conditions set forth in the "Handling Guide for Semiconductor Devices," or "TOSHIBA Semiconductor Reliability Handbook" etc..

- The TOSHIBA products listed in this document are intended for usage in general electronics applications (computer, personal equipment, office equipment, measuring equipment, industrial robotics, domestic appliances, etc.). These TOSHIBA products are neither intended nor warranted for usage in equipment that requires extraordinarily high quality and/or reliability or a malfunction or failure of which may cause loss of human life or bodily injury ("Unintended Usage"). Unintended Usage include atomic energy control instruments, airplane or spaceship instruments, transportation instruments, traffic signal instruments, combustion control instruments, medical instruments, all types of safety devices, etc.. Unintended Usage of TOSHIBA products listed in this document shall be made at the customer's own risk.
- TOSHIBA products should not be embedded to the downstream products which are prohibited to be produced and sold, under any law and regulations.